MEMORANDUM

TEXAS DEPARTMENT OF FAMILY AND PROTECTIVE SERVICES

TO: Office of the Governor

House Appropriations Committee

Senate Finance Committee Legislative Budget Board

FROM: Anne Heiligenstein

DFPS Commissioner

SUBJECT: Rider 22 - Minority Child Removals

DATE: September 30, 2011



Pursuant to Rider 22, Senate Bill (S.B.) 1, 81st Legislature, Regular Session, enclosed please find the DFPS report, due October 1, on the number of children removed from their homes by CPS and the number of children investigated, by ethnic group, in the seven largest urban regions of Texas.

Because this data was gathered prior to finalizing the fiscal year data for FY 2011, the data published in the 2011 DFPS Data Book may be slightly different.

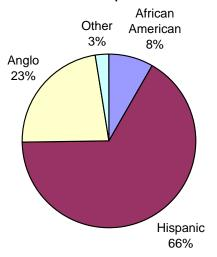
Note that this report was previously required under Rider 23, House Bill (H.B.) 1, 80th Legislature, Regular Session.

Thank you for the opportunity to provide this information. Please let my office know if you have any questions.

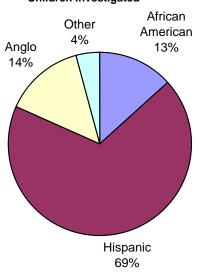
Rider 22 - Minority Child Removals Report for FY2011 Bexar County - Region 08 - County Number 015

		African			
Category	Total	American	Hispanic	Anglo	Other
Population*	438,724	36,625	290,870	100,152	11,077
Alleged Victims	26,756	3,549	18,332	3,784	1,091
Removal	2,031	287	1,468	218	58

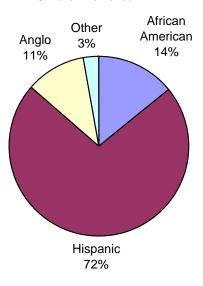




Children Investigated



Children Removed

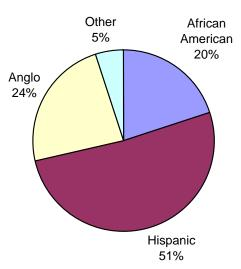


^{*} Population is based on the 2000 census data.

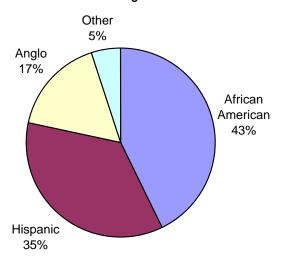
Rider 22 - Minority Child Removals Report for FY2011 Dallas County - Region 03 - County Number 057

		African			
Category	Total	American	Hispanic	Anglo	Other
Population*	678,936	136,449	347,969	160,035	34,483
Alleged Victims	23,562	10,101	8,327	3,955	1,179
Removal	1,561	661	502	335	63

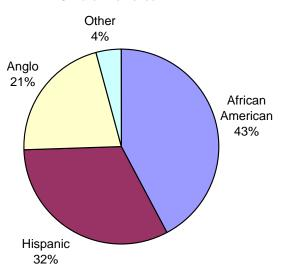




Children Investigated



Children Removed

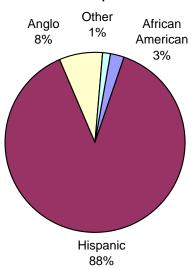


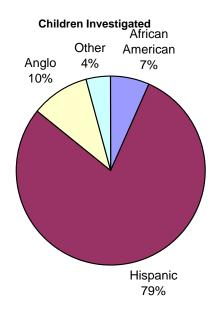
^{*} Population is based on the 2000 census data.

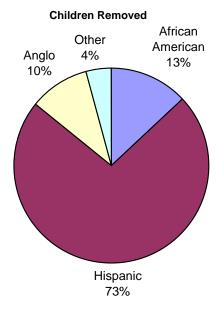
Rider 22 - Minority Child Removals Report for FY2011 El Paso County - Region 10 - County Number 071

		African			
Category	Total	American	Hispanic	Anglo	Other
Population*	227,531	5,760	200,602	17,879	3,290
Alleged Victims	9,015	610	7,127	908	370
Removal	269	35	196	27	11







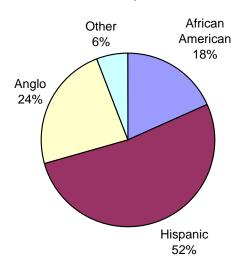


^{*} Population is based on the 2000 census data.

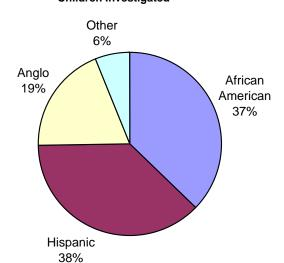
Rider 22 - Minority Child Removals Report for FY2011 Harris County - Region 06 - County Number 101

		African			
Category	Total	American	Hispanic	Anglo	Other
Population*	1,117,039	204,360	582,875	264,752	65,052
Alleged Victims	36,198	13,448	13,614	6,952	2,184
Removal	2,364	1,238	666	392	68

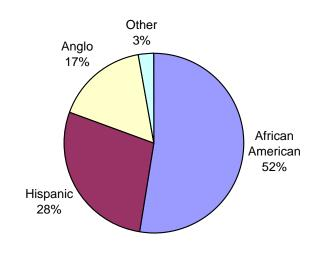
Under 18 Child Population



Children Investigated



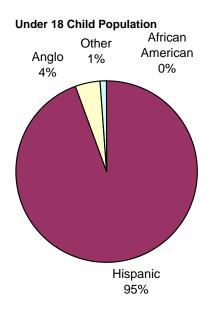
Children Removed

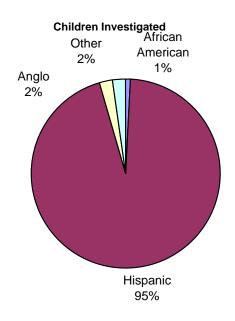


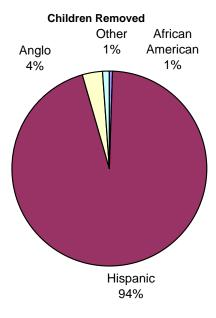
^{*} Population is based on the 2000 census data.

Rider 22 - Minority Child Removals Report for FY2011 Hidalgo County - Region 11 - County Number 108

		African			
Category	Total	American	Hispanic	Anglo	Other
Population*	259,479	332	244,956	11,649	2,542
Alleged Victims	12,400	107	11,747	278	268
Removal	595	4	564	21	6



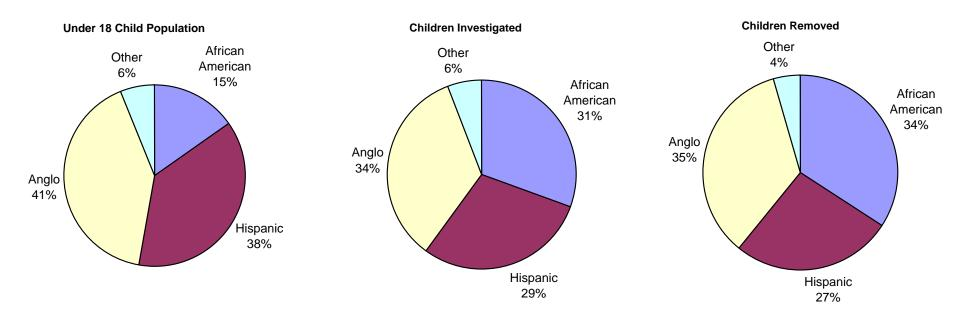




^{*} Population is based on the 2000 census data.

Rider 22 - Minority Child Removals Report for FY2011 Tarrant County - Region 03 - County Number 220

		African			
Category	Total	American	Hispanic	Anglo	Other
Population*	491,551	74,819	185,250	202,082	29,400
Alleged Victims	23,076	7,045	6,781	7,888	1,362
Removal	760	260	202	265	33

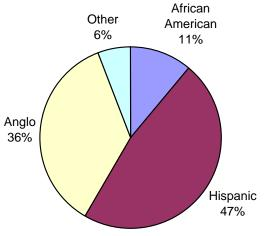


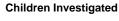
^{*} Population is based on the 2000 census data.

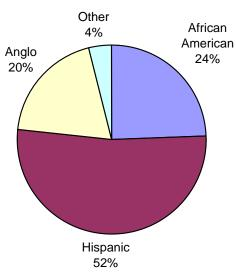
Rider 22 - Minority Child Removals Report for FY2011 Travis County - Region 07 - County Number 227

		African			
Category	Total	American	Hispanic	Anglo	Other
Population*	235,554	26,003	111,357	84,603	13,591
Alleged Victims	10,745	2,624	5,613	2,098	410
Removal	611	228	255	109	19

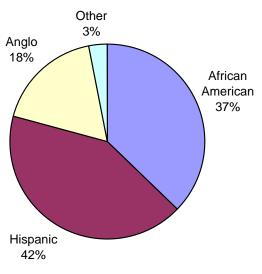












^{*} Population is based on the 2000 census data.